



## **BUILDING PERMIT ACTIVITY**

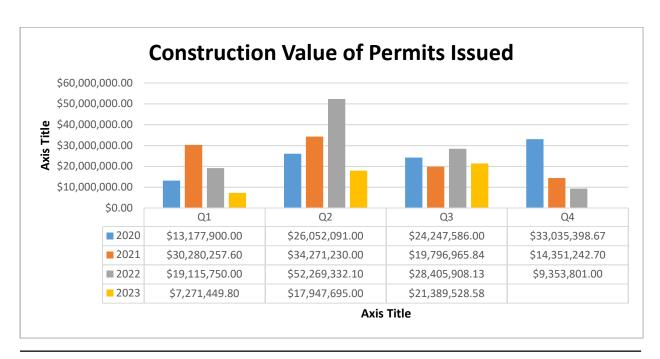
#### **BUILDING PERMITS ISSUED**

	Year	Year			
Quarter	2020	2021	2022	2023	
Q1	72	106	77	70	
Q2	118	158	138	94	
Q3	174	94	103	81	
Q4	126	88	48		
<b>Grand Total</b>	490	446	366	245	



#### **CONSTRUCTION VALUE OF PERMITS ISSUED**

	Year			
Quarter	2020	2021	2022	2023
Q1	\$13,177,900.00	\$30,280,257.60	\$19,115,750.00	\$7,271,450.00
Q2	\$26,052,091.00	\$34,271,230.00	\$52,269,332.10	\$17,947,695.00
Q3	\$24,247,586.00	\$19,796,965.84	\$28,405,908.13	\$21,389,528.58
Q4	\$33,035,398.67	\$14,351,242.70	\$9,353,801.00	
<b>Grand Total</b>	\$96,512,975.67	\$98,699,696.14	\$109,144,791.23	\$46,608,673.58



#### **DWELLING UNIT ACTIVITY**

	Year			
Quarter	2020	2021	2022	2023
Q1	40	46	23	8
Q2	74	64	36	46
Q3	67	49	59	29
Q4	110	25	8	
<b>Grand Total</b>	291	184	126	83



#### **DWELLING TYPE CATEGORIES**

Туре	Description
Single Detached Dwelling	New purpose built house with one dwelling unit
Two Dwelling Unit Residential	New purpose built two dwelling unit (semi- detached or duplex)
Townhouse	New conventional row housing
Multi-Unit Residential (3+ Units)	New purpose built residential building with 3+ dwelling units, including stacked townhouses
Additional Residential Unit	Additional residential units created in an existing house or accessory building
Other New Residential Dwelling	Creation of one or more residential apartment units in an existing building or creation of two or fewer residential units in a new mixed use building (typically commercial/residential buildings).
Season Farm Worker Dwelling/Bunkhouse	Construction of a new seasonal farm worker dwelling

# **Multi-Unit Residential**

<b>Apartment Units Created</b>	Year			
Quarter	2020	2021	2022	2023
Q1	0	0	0	0
Q2	0	0	0	0
Q3	8	0	37	0
Q4	0	0	0	
Grand Total	8	0	37	0

## TWO DWELLING UNIT

Semi-Detached Units Created	Year			
Quarter	2020	2021	2022	2023
Q1	0	2	0	2
Q2	2	0	0	4
Q3	2	0	0	0
Q4	2	0	2	
<b>Grand Total</b>	6	2	2	6

## SINGLE DETACHED DWELLING

Single Family Dwelling Units Created	Year			
Quarter	2020	2021	2022	2023
Q1	40	43	22	4
Q2	50	64	36	12
Q3	57	30	19	14
Q4	71	23	5	
<b>Grand Total</b>	218	160	82	30

## ADDITIONAL RESIDENTIAL UNITS

Secondary Suite Units Created	Year			
Quarter	2020	2021	2022	2023
Q1	0	1	1	2
Q2	1	0	0	6
Q3	0	1	2	5
Q4	0	2	1	
<b>Grand Total</b>	1	4	4	13

## **TOWNHOUSE UNITS**

<b>Townhouse Units Created</b>	Year	Year			
Quarter	2020	2021	2022	2023	
Q1	0	0	0	0	
Q2	21	0	0	24	
Q3	0	18	0	10	
Q4	31	0	0		
Grand Total	52	18	0	34	

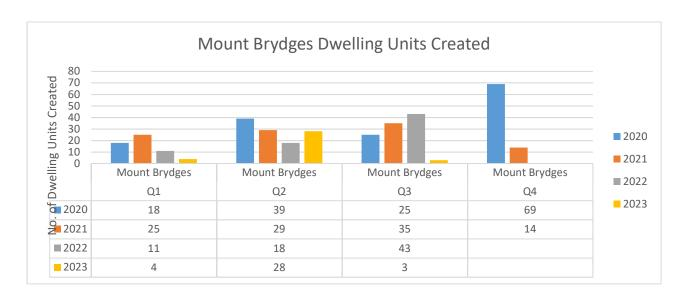
## OTHER NEW RESIDENTIAL DWELLING

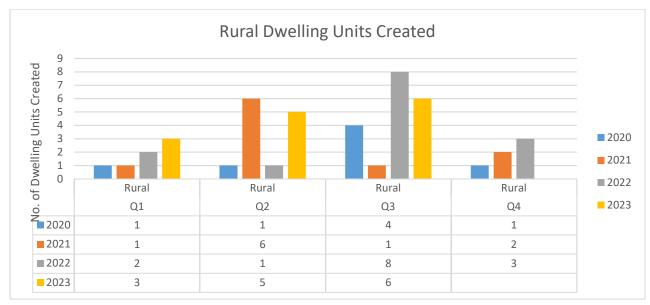
Townhouse Units Created	Year			
Quarter	2020	2021	2022	2023
Q1	0	0	0	0
Q2	0	0	0	0
Q3	0	0	1	0
Q4	6	0	0	
<b>Grand Total</b>	6	0	1	0

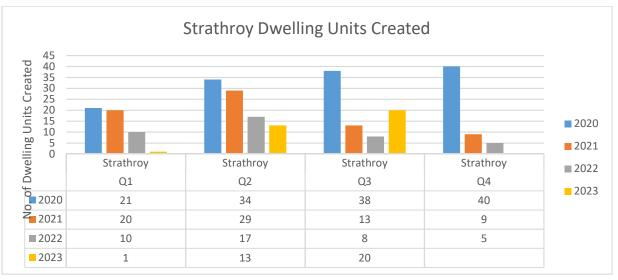
#### NUMBER OF DWELLING UNITS CREATED BY LOCATION

	Year			
<b>Dwelling Units Created by Location</b>	2020	2021	2022	2023
Q1	40	46	23	8
Mount Brydges	18	25	11	4
Rural	1	1	2	3
Strathroy	21	20	10	1
Q2	74	64	36	46
Mount Brydges	39	29	18	28
Rural	1	6	1	5
Strathroy	34	29	17	13
Q3	67	49	59	29
Mount Brydges	25	35	43	3
Rural	4	1	8	6
Strathroy	38	13	8	20
Q4	110	25	8	
Mount Brydges	69	14	0	
Rural	1	2	3	
Strathroy	40	9	5	
Grand Total	291	184	126	83

Dwelling Units Created by Location – Total 2023 to-date			
Mount Brydges 35			
Rural	14		
Strathroy 34			
Grand Total 83			







## **ISSUED PERMITS ACTIVITY**

	Year			
Quarter/Type	2020	2021	2022	2023
Q1	72	106	77	70
Agricultural Buildings	1	6	5	3
Commercial / Industrial	3	8	5	10
Demo		3	4	4
Garage / Shed / Deck	10	15	5	8
Institutional Buildings		2	2	1
Plumbing / Servicing	5	2	6	1
Residential Additions / Reno	8	15	10	23

Septic	1			3
Signs	1	1		3
Swimming Pools	3	9	17	6
Single Detached Dwelling	40	43	22	5
Two Dwelling Unit Residential		1		1
Additional Residential Unit		1	1	2
Q2	118	158	138	94
Agricultural Buildings	3	6	6	6
Commercial / Industrial	3	4	8	5
Demo	2	4		5
Garage / Shed / Deck	15	25	32	19
Institutional Buildings		4	2	2
Plumbing / Servicing	2	7	9	4
Residential Additions / Reno	7	9	14	15
Septic	3	4	6	2
Signs	1	3	4	3
Swimming Pools	25	28	21	9
Townhouse	5			4
Single Detached Dwelling	50	64	36	12
Two Dwelling Unit Residential	1			2
A Little Library Control of the Cont				
Additional Residential Unit	1			6
Additional Residential Unit  Q3	1 174	94	103	81
		<b>94</b> 2	<b>103</b>	
Q3	174			81
Q3 Agricultural Buildings	<b>174</b> 6	2	3	<b>81</b> 1
Agricultural Buildings Commercial / Industrial	174 6 7	2	3 7	81 1 11
Agricultural Buildings Commercial / Industrial Demo	174 6 7 3	2 2 5	3 7 2	1 1 11 4
Agricultural Buildings Commercial / Industrial Demo Garage / Shed / Deck	174 6 7 3 50	2 2 5 22	3 7 2 25	81 1 11 4 17
Agricultural Buildings Commercial / Industrial Demo Garage / Shed / Deck Institutional Buildings	174 6 7 3 50 1	2 2 5 22 2	3 7 2 25 25	81 1 11 4 17 3
Agricultural Buildings Commercial / Industrial Demo Garage / Shed / Deck Institutional Buildings Plumbing / Servicing	174 6 7 3 50 1 8	2 2 5 22 2 3	3 7 2 25 2 9	81 1 11 4 17 3 6
Agricultural Buildings Commercial / Industrial Demo Garage / Shed / Deck Institutional Buildings Plumbing / Servicing Residential Additions / Reno	174 6 7 3 50 1 8 14	2 2 5 22 2 3 11	3 7 2 25 2 9 15	81 1 11 4 17 3 6
Agricultural Buildings Commercial / Industrial Demo Garage / Shed / Deck Institutional Buildings Plumbing / Servicing Residential Additions / Reno Septic	174 6 7 3 50 1 8 14	2 2 5 22 2 3 11	3 7 2 25 2 9 15	81 1 11 4 17 3 6 7
Agricultural Buildings Commercial / Industrial Demo Garage / Shed / Deck Institutional Buildings Plumbing / Servicing Residential Additions / Reno Septic Signs	174 6 7 3 50 1 8 14 3	2 2 5 22 2 3 11 2	3 7 2 25 2 9 15 4	81 1 11 4 17 3 6 7 4
Agricultural Buildings Commercial / Industrial Demo Garage / Shed / Deck Institutional Buildings Plumbing / Servicing Residential Additions / Reno Septic Signs Swimming Pools	174 6 7 3 50 1 8 14 3	2 2 5 22 2 3 11 2	3 7 2 25 2 9 15 4	81 1 11 4 17 3 6 7 4 2 6
Agricultural Buildings Commercial / Industrial Demo Garage / Shed / Deck Institutional Buildings Plumbing / Servicing Residential Additions / Reno Septic Signs Swimming Pools Townhouse	174 6 7 3 50 1 8 14 3 2	2 2 5 22 2 3 11 2	3 7 2 25 2 9 15 4	81 1 11 4 17 3 6 7 4 2 6 2
Agricultural Buildings Commercial / Industrial Demo Garage / Shed / Deck Institutional Buildings Plumbing / Servicing Residential Additions / Reno Septic Signs Swimming Pools Townhouse Single Detached Dwelling	174 6 7 3 50 1 8 14 3 2 21	2 2 5 22 2 3 11 2	3 7 2 25 2 9 15 4	81 1 11 4 17 3 6 7 4 2 6 2
Agricultural Buildings Commercial / Industrial Demo Garage / Shed / Deck Institutional Buildings Plumbing / Servicing Residential Additions / Reno Septic Signs Swimming Pools Townhouse Single Detached Dwelling Two Dwelling Unit Residential	174 6 7 3 50 1 8 14 3 2 21	2 2 5 22 2 3 11 2	3 7 2 25 2 9 15 4 13	81 1 11 4 17 3 6 7 4 2 6 2
Agricultural Buildings Commercial / Industrial Demo Garage / Shed / Deck Institutional Buildings Plumbing / Servicing Residential Additions / Reno Septic Signs Swimming Pools Townhouse Single Detached Dwelling Two Dwelling Unit Residential Multi-Unit Residential (3+ Units)	174 6 7 3 50 1 8 14 3 2 21	2 2 5 22 2 3 11 2 10 4 30	3 7 2 25 2 9 15 4 13	81 1 11 4 17 3 6 7 4 2 6 2 14
Agricultural Buildings Commercial / Industrial Demo Garage / Shed / Deck Institutional Buildings Plumbing / Servicing Residential Additions / Reno Septic Signs Swimming Pools Townhouse Single Detached Dwelling Two Dwelling Unit Residential Multi-Unit Residential (3+ Units) Additional Residential Dwelling Other New Residential Dwelling	174 6 7 3 50 1 8 14 3 2 21	2 2 5 22 2 3 11 2 10 4 30	3 7 2 25 2 9 15 4 13	81 1 11 4 17 3 6 7 4 2 6 2 14
Agricultural Buildings Commercial / Industrial Demo Garage / Shed / Deck Institutional Buildings Plumbing / Servicing Residential Additions / Reno Septic Signs Swimming Pools Townhouse Single Detached Dwelling Two Dwelling Unit Residential Multi-Unit Residential (3+ Units) Additional Residential Dwelling Other New Residential Dwelling	174 6 7 3 50 1 8 14 3 2 21 57 1	2 2 5 22 2 3 11 2 10 4 30	3 7 2 25 2 9 15 4 13 19 1 2	81 1 11 4 17 3 6 7 4 2 6 2 14

Demo	4	2		
Garage / Shed / Deck	14	19	4	
Institutional Buildings	3	1	2	
Plumbing / Servicing	5	1	4	
Residential Additions / Reno	10	10	16	
Septic		2	2	
Swimming Pools	3	8	3	
Townhouse	6			
Single Detached Dwelling	71	23	5	
Two Dwelling Unit Residential	1		1	
Additional Residential Unit		2	1	
Other New Residential Dwelling	1			
Grand Total	490	446	366	245

# of Building Inspections	Year			
Quarter	2020	2021	2022	2023
Q1		655	375	302
Q2		914	628	652
Q3		483	465	564
Q4		438	195	
<b>Grand Total</b>		2490	1663	1518